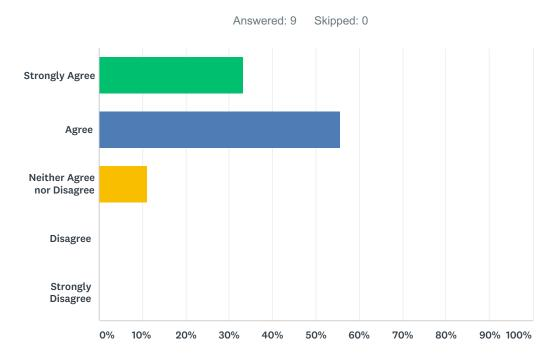
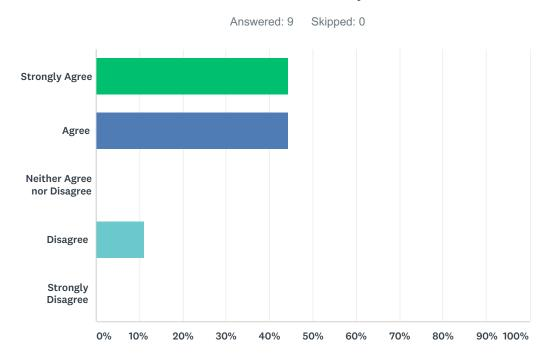
# Q1 I like my child's school.



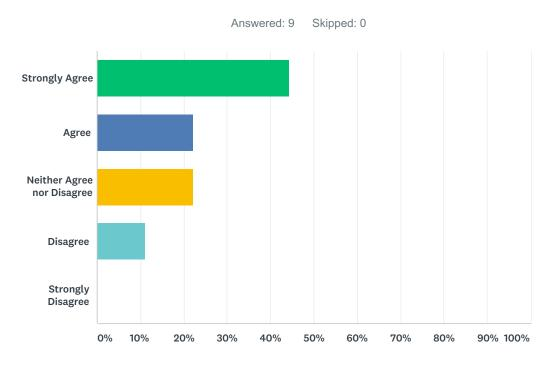
ANSWER CHOICES	RESPONSES	
Strongly Agree	33.33%	3
Agree	55.56%	5
Neither Agree nor Disagree	11.11%	1
Disagree	0.00%	0
Strongly Disagree	0.00%	0
TOTAL		9

### Q2 The adults at school want my child to succeed.



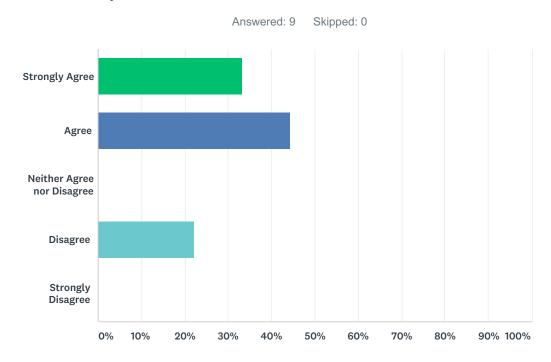
ANSWER CHOICES	RESPONSES	
Strongly Agree	44.44%	4
Agree	44.44%	4
Neither Agree nor Disagree	0.00%	0
Disagree	11.11%	1
Strongly Disagree	0.00%	0
TOTAL		9

# Q3 My child's school provides the academic and behavioral supports needed to be successful in school.



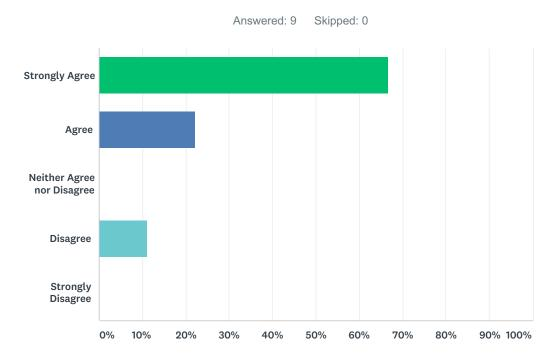
ANSWER CHOICES	RESPONSES	
Strongly Agree	44.44%	4
Agree	22.22%	2
Neither Agree nor Disagree	22.22%	2
Disagree	11.11%	1
Strongly Disagree	0.00%	0
TOTAL		9

# Q4 My child's school has clear rules for behavior.



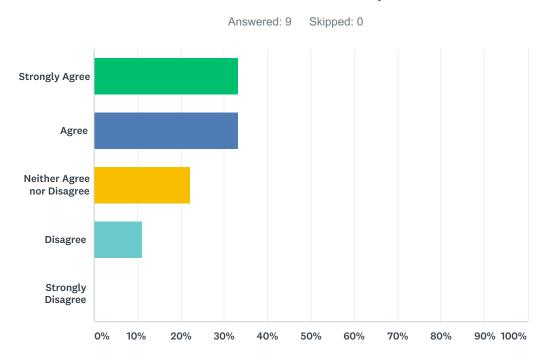
ANSWER CHOICES	RESPONSES	
Strongly Agree	33.33%	3
Agree	44.44%	4
Neither Agree nor Disagree	0.00%	0
Disagree	22.22%	2
Strongly Disagree	0.00%	0
TOTAL		9

### Q5 School staff treat me with respect.



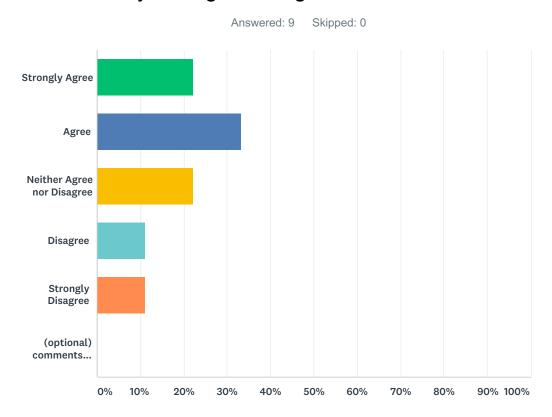
ANSWER CHOICES	RESPONSES	
Strongly Agree	66.67%	6
Agree	22.22%	2
Neither Agree nor Disagree	0.00%	0
Disagree	11.11%	1
Strongly Disagree	0.00%	0
TOTAL		9

### Q6 Good behavior is noticed at my child's school.



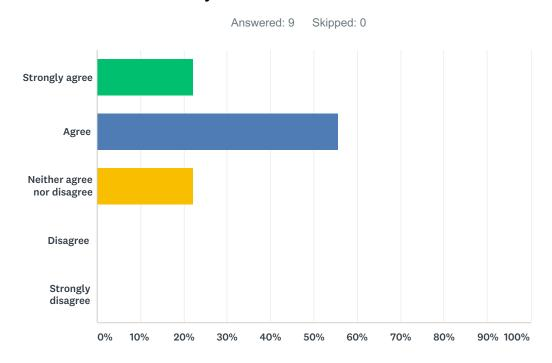
ANSWER CHOICES	RESPONSES	
Strongly Agree	33.33%	3
Agree	33.33%	3
Neither Agree nor Disagree	22.22%	2
Disagree	11.11%	1
Strongly Disagree	0.00%	0
TOTAL		9

### Q7 My child gets along with other students.



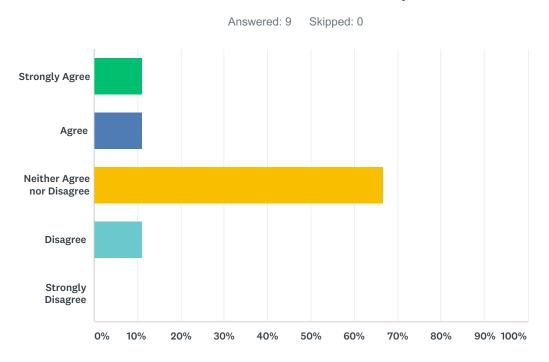
ANSWER CHOICES	RESPONSES	
Strongly Agree	22.22%	2
Agree	33.33%	3
Neither Agree nor Disagree	22.22%	2
Disagree	11.11%	1
Strongly Disagree	11.11%	1
(optional) comments related to 8:	0.00%	0
TOTAL		9

# Q8 My child is safe at school.



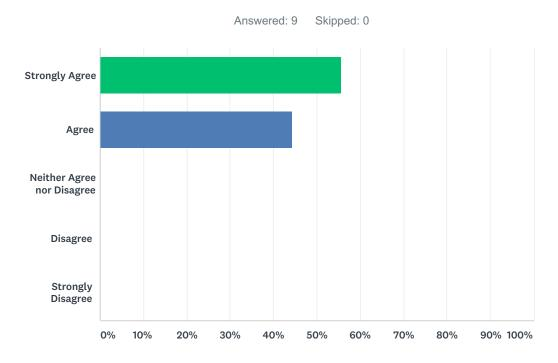
ANSWER CHOICES	RESPONSES	
Strongly agree	22.22%	2
Agree	55.56%	5
Neither agree nor disagree	22.22%	2
Disagree	0.00%	0
Strongly disagree	0.00%	0
TOTAL		9

### Q9 Students treat each other well at my child's school.



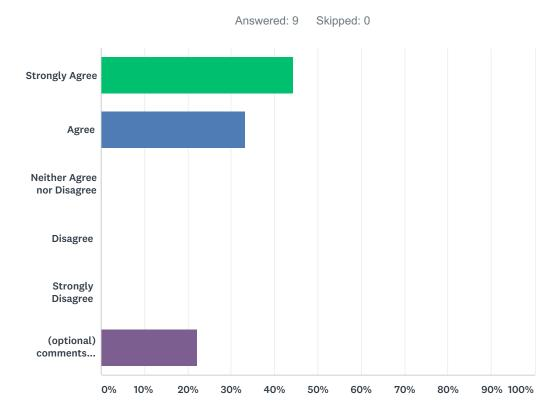
ANSWER CHOICES	RESPONSES	
Strongly Agree	11.11%	1
Agree	11.11%	1
Neither Agree nor Disagree	66.67%	6
Disagree	11.11%	1
Strongly Disagree	0.00%	0
TOTAL		9

### Q10 There is an adult at my child's school who will help me if I need it.



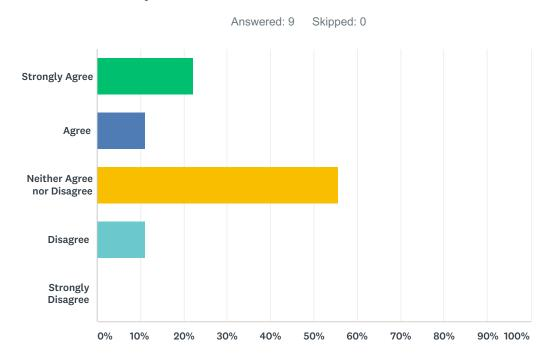
ANSWER CHOICES	RESPONSES	
Strongly Agree	55.56%	5
Agree	44.44%	4
Neither Agree nor Disagree	0.00%	0
Disagree	0.00%	0
Strongly Disagree	0.00%	0
TOTAL		9

### Q11 There is an adult at school who will help my child if they need it.



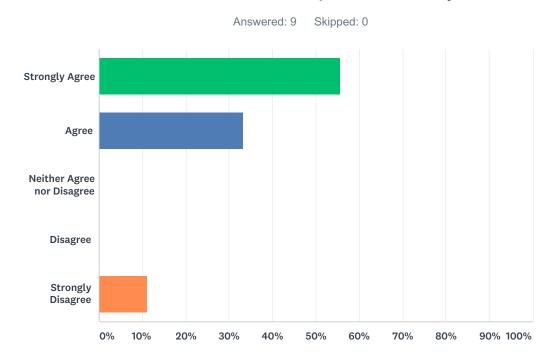
ANSWER CHOICES	RESPONSES	
Strongly Agree	44.44%	4
Agree	33.33%	3
Neither Agree nor Disagree	0.00%	0
Disagree	0.00%	0
Strongly Disagree	0.00%	0
(optional) comments related to 12:	22.22%	2
TOTAL		9

### Q12 Students in my child's class behave so that teachers can teach.



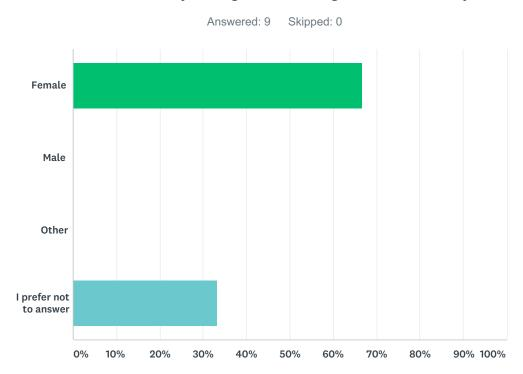
ANSWER CHOICES	RESPONSES	
Strongly Agree	22.22%	2
Agree	11.11%	1
Neither Agree nor Disagree	55.56%	5
Disagree	11.11%	1
Strongly Disagree	0.00%	0
TOTAL		9

#### Q13 I feel like the teachers and I are partners in my child's education.



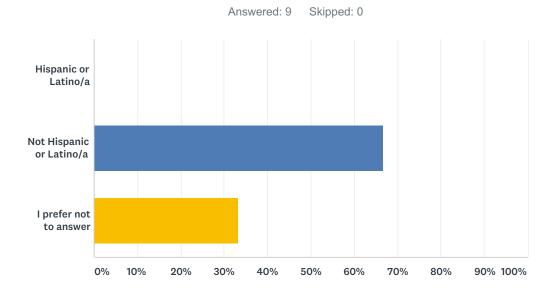
ANSWER CHOICES	RESPONSES	
Strongly Agree	55.56%	5
Agree	33.33%	3
Neither Agree nor Disagree	0.00%	0
Disagree	0.00%	0
Strongly Disagree	11.11%	1
TOTAL		9

# Q14 What is your gender or gender identity?



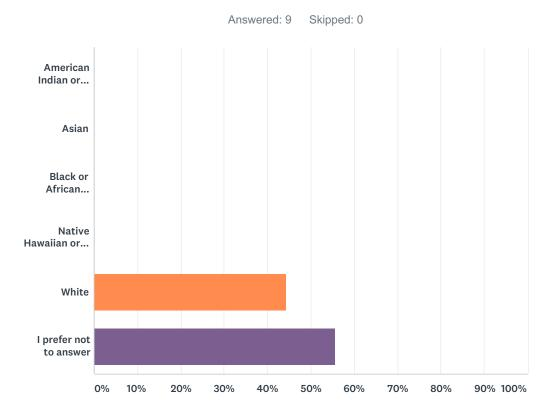
ANSWER CHOICES	RESPONSES	
Female	66.67%	6
Male	0.00%	0
Other	0.00%	0
I prefer not to answer	33.33%	3
TOTAL		9

# Q15 What is your ethnicity?



ANSWER CHOICES	RESPONSES	
Hispanic or Latino/a	0.00%	0
Not Hispanic or Latino/a	66.67%	6
I prefer not to answer	33.33%	3
TOTAL		9

### Q16 What is your race? (mark all that apply)

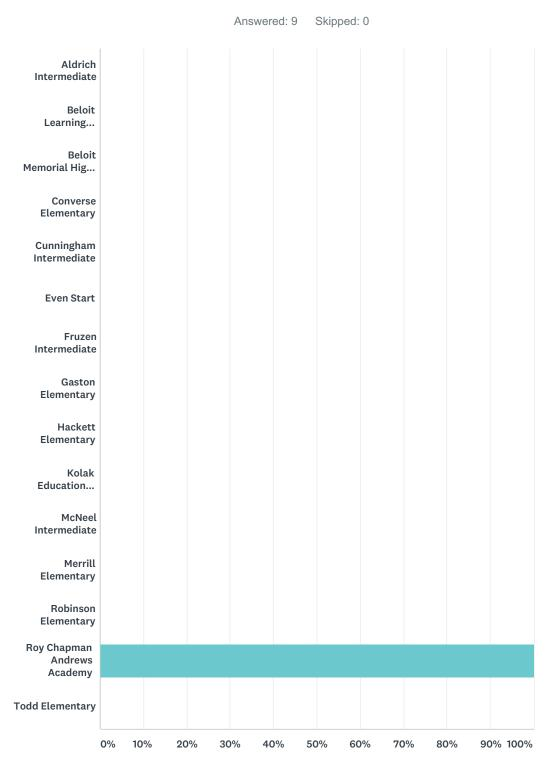


ANSWER CHOICES	RESPONSES	
American Indian or Alaskan Native	0.00%	0
Asian	0.00%	0
Black or African American	0.00%	0
Native Hawaiian or Pacific Islander	0.00%	0
White	44.44%	4
I prefer not to answer	55.56%	5
Total Respondents: 9		

### Q17 Beyond that, is there another ethnic group with which you identify?

Answered: 9 Skipped: 0

Q18 What school does your child attend? (If you have multiple children at different schools, please mark the school you are primarily responding about. You may complete the survey multiple times if you would like to represent your experiences at different schools. Thank you!)



ANSWER CHOICES RESPONSES

#### FAMILIES: Climate Survey - Fall 2018

Aldrich Intermediate	0.00%	0
Beloit Learning Academy	0.00%	0
Beloit Memorial High School	0.00%	0
Converse Elementary	0.00%	0
Cunningham Intermediate	0.00%	0
Even Start	0.00%	0
Fruzen Intermediate	0.00%	0
Gaston Elementary	0.00%	0
Hackett Elementary	0.00%	0
Kolak Education Center	0.00%	0
McNeel Intermediate	0.00%	0
Merrill Elementary	0.00%	0
Robinson Elementary	0.00%	0
Roy Chapman Andrews Academy	100.00%	9
Todd Elementary	0.00%	0
TOTAL		9